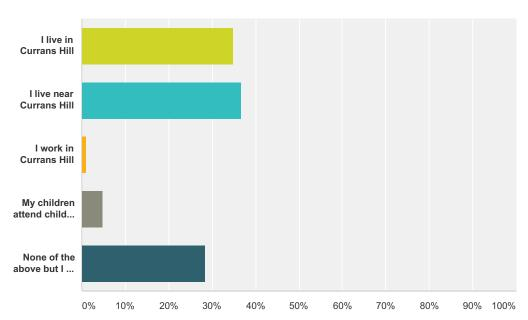
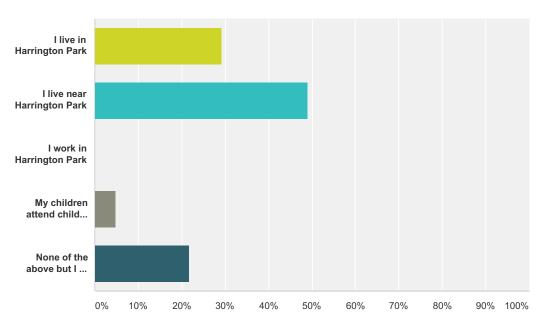
# Q1 What is your connection to Currans Hill? (select all that apply)





Answer Choices		
I live in Currans Hill	34.91%	37
I live near Currans Hill	36.79%	39
I work in Currans Hill	0.94%	1
My children attend child care/school in Currans Hill	4.72%	5
None of the above but I am interested in local parks in the Camden Local Government Area	28.30%	30
Total Respondents: 106		

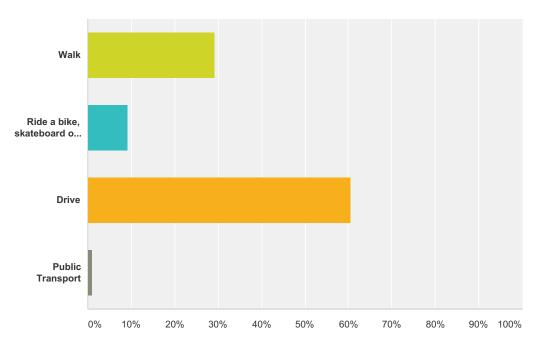
# Q2 What is your connection to Harrington Park? (select all that apply)



nswer Choices		
I live in Harrington Park	29.25%	31
I live near Harrington Park	49.06%	52
I work in Harrington Park	0.00%	0
My children attend child care/school in Harrington Park	4.72%	5
None of the above but I am interested in local parks in the Camden Local Government Area	21.70%	23
otal Respondents: 106		

#### Q3 How would you travel to visit Sedgewick Reserve in Currans Hill?

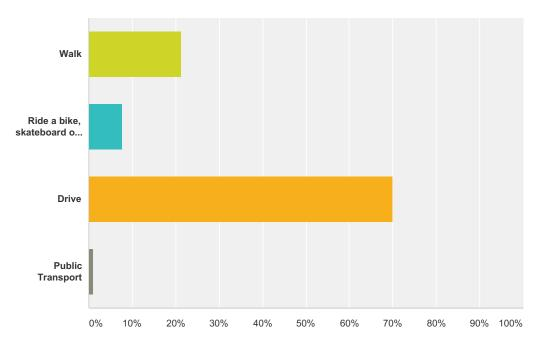




Answer Choices	Responses	
Walk	29.29%	29
Ride a bike, skateboard or scooter	9.09%	9
Drive	60.61%	60
Public Transport	1.01%	1
Total		99

## Q4 How would you travel to visit Harrington Park Lake in Harrington Park?

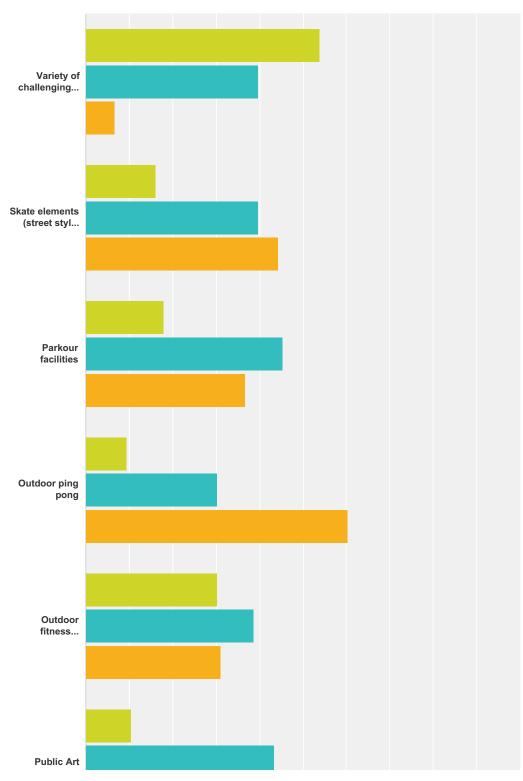


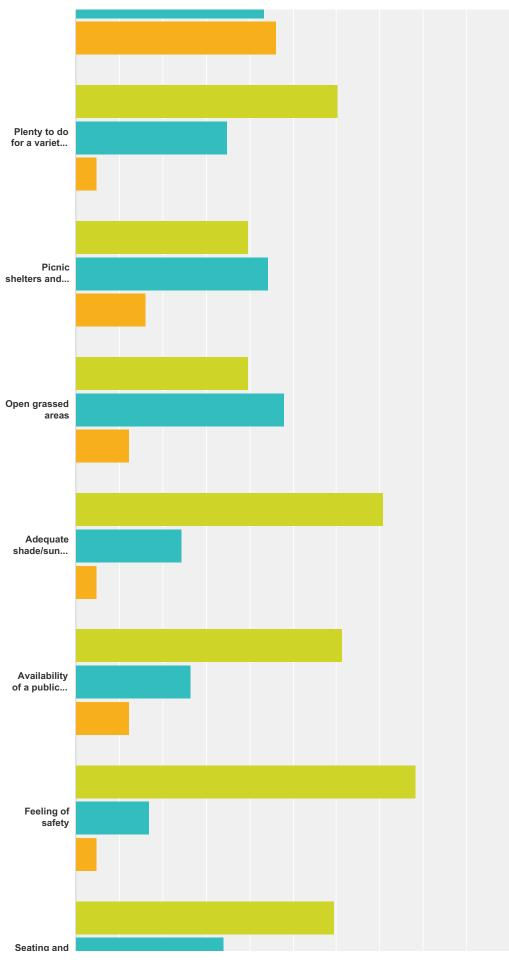


Answer Choices	Responses	
Walk	21.36%	22
Ride a bike, skateboard or scooter	7.77%	8
Drive	69.90%	72
Public Transport	0.97%	1
Total		103

Q5 Harrington Park Lake Youth Space -What are the most important elements that should be included in the new youth play spaces? Please rate each element as either High, Medium, or LowPlease do not select more than 5 elements as High

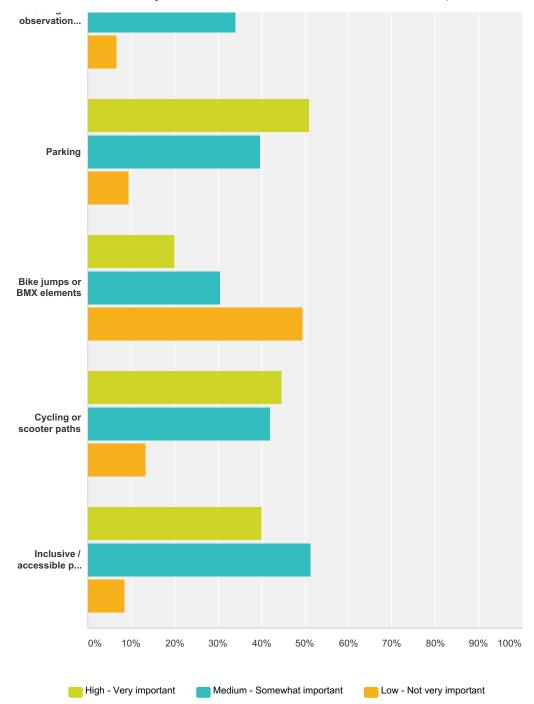






6 / 17

Youth Play Spaces in Currans Hill and Harrington Park (There is a separate survey being conducted for the water play facilities at Curry Reserve, Elderslie and Town Park, Oran Park)

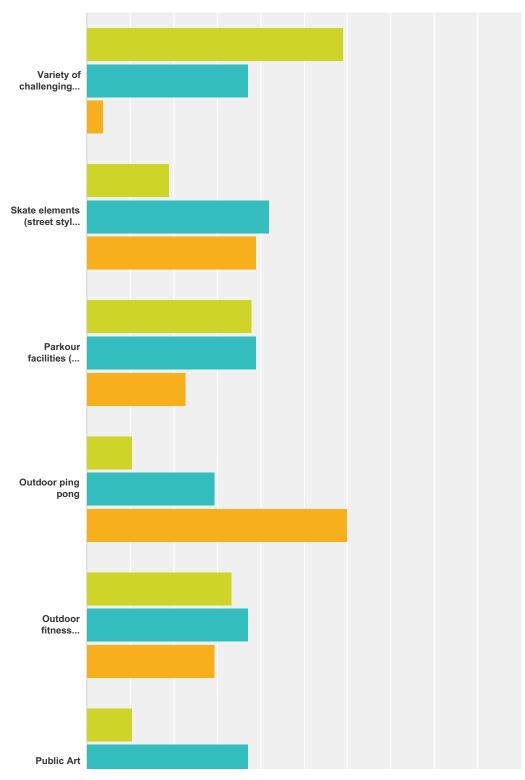


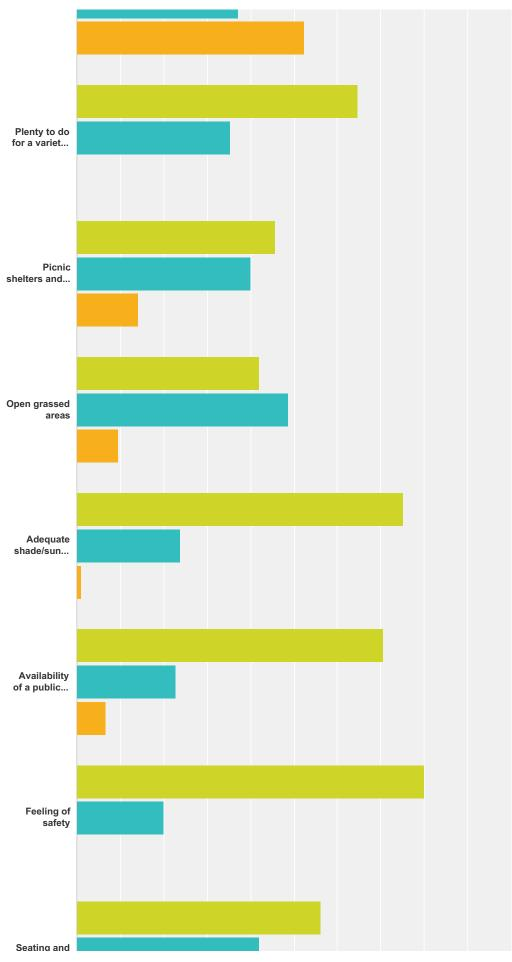
	High - Very important	Medium - Somewhat important	Low - Not very important	Total
Variety of challenging play equipment	53.77%	39.62%	6.60%	
	57	42	7	106
Skate elements (street style skating)	16.04%	39.62%	44.34%	
	17	42	47	106
Parkour facilities	17.92%	45.28%	36.79%	
	19	48	39	106
Outdoor ping pong	9.43%	30.19%	60.38%	
	10	32	64	106
Outdoor fitness equipment	30.19%	38.68%	31.13%	
	32	41	33	106

Public Art	10.38%	43.40%	46.23%	
	11	46	49	106
Plenty to do for a variety of ages	60.38%	34.91%	4.72%	
	64	37	5	100
Picnic shelters and bbq	39.62%	44.34%	16.04%	
	42	47	17	10
Open grassed areas	39.62%	48.11%	12.26%	
	42	51	13	10
Adequate shade/sun protection	70.75%	24.53%	4.72%	
	75	26	5	10
Availability of a public toilet	61.32%	26.42%	12.26%	
	65	28	13	10
Feeling of safety	78.30%	16.98%	4.72%	
	83	18	5	10
Seating and observation points	59.43%	33.96%	6.60%	
	63	36	7	10
Parking	50.94%	39.62%	9.43%	
	54	42	10	10
Bike jumps or BMX elements	20.00%	30.48%	49.52%	
	21	32	52	10
Cycling or scooter paths	44.76%	41.90%	13.33%	
	47	44	14	10
Inclusive / accessible play equipment	40.00%	51.43%	8.57%	
	42	54	9	10

Q6 Sedgewick Reserve Youth Space - What are the most important elements that should be included in the new youth play spaces? Please rate each element as either High, Medium, or LowPlease do not select more than 5 elements as High

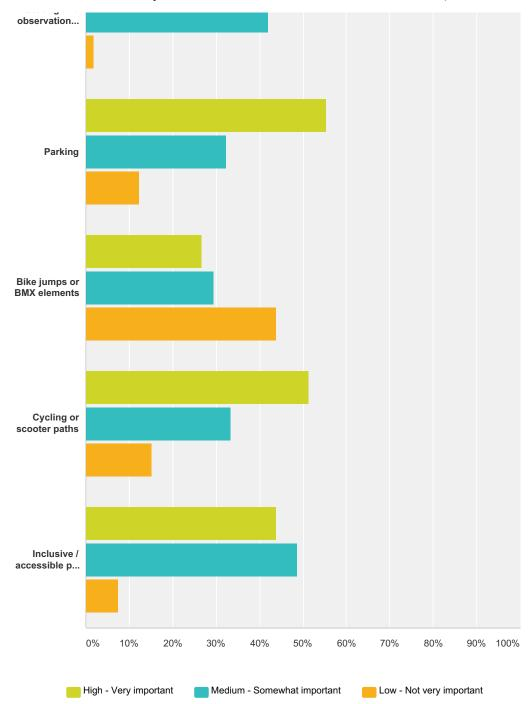






10 / 17

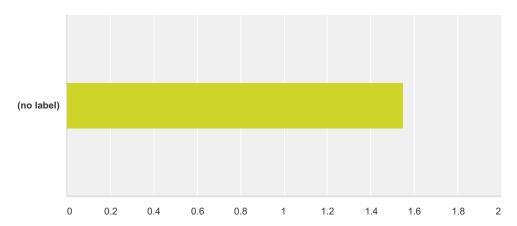
Youth Play Spaces in Currans Hill and Harrington Park (There is a separate survey being conducted for the water play facilities at Curry Reserve, Elderslie and Town Park, Oran Park)



	High - Very important	Medium - Somewhat important	Low - Not very important	Total
Variety of challenging play equipment	59.05%	37.14%	3.81%	
	62	39	4	105
Skate elements (street style skating)	19.05%	41.90%	39.05%	
	20	44	41	10
Parkour facilities ( fixed jumping and climbing infrastructure)	38.10%	39.05%	22.86%	
	40	41	24	10
Outdoor ping pong	10.48%	29.52%	60.00%	
	11	31	63	10
Outdoor fitness equipment	33.33%	37.14%	29.52%	
	35	39	31	10

Public Art	10.48%	37.14%	52.38%	
	11	39	55	10
Plenty to do for a variety of ages	64.76%	35.24%	0.00%	
	68	37	0	10
Picnic shelters and bbq	45.71%	40.00%	14.29%	
	48	42	15	1
Open grassed areas	41.90%	48.57%	9.52%	
	44	51	10	1
Adequate shade/sun protection	75.24%	23.81%	0.95%	
	79	25	1	1
Availability of a public toilet	70.48%	22.86%	6.67%	
	74	24	7	1
Feeling of safety	80.00%	20.00%	0.00%	
	84	21	0	1
Seating and observation points	56.19%	41.90%	1.90%	
	59	44	2	1
Parking	55.24%	32.38%	12.38%	
	58	34	13	1
Bike jumps or BMX elements	26.67%	29.52%	43.81%	
	28	31	46	1
Cycling or scooter paths	51.43%	33.33%	15.24%	
	54	35	16	1
Inclusive / accessible play equipment	43.81%	48.57%	7.62%	
	46	51	8	1

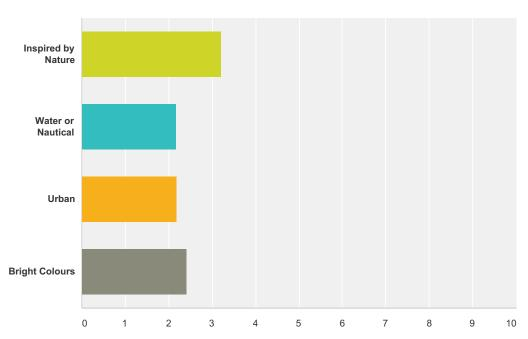
#### Q7 Do you have a preference for colour themes?



	Yes	No	N/A	Total	Weighted Average
(no label)	44.34%	54.72%	0.94%		
	47	58	1	106	1.55

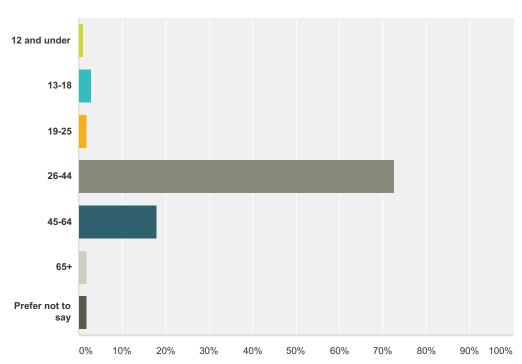
## Q8 If you answered yes, please rank the following choices

Answered: 53 Skipped: 53



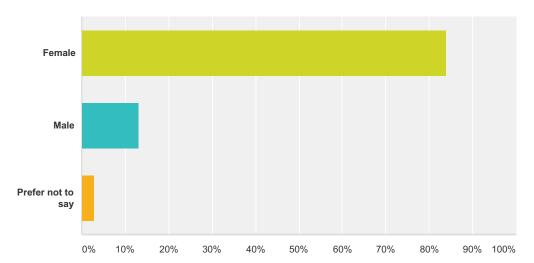
	1	2	3	4	Total	Score
Inspired by Nature	64.15%	5.66%	16.98%	13.21%		
	34	3	9	7	53	3.21
Water or Nautical	6.25%	35.42%	27.08%	31.25%		
	3	17	13	15	48	2.17
Urban	2.17%	41.30%	30.43%	26.09%		
	1	19	14	12	46	2.20
Bright Colours	28.26%	19.57%	19.57%	32.61%		
	13	9	9	15	46	2.43

# Q9 Can you tell us a bit about yourself. What age group are you in?



Answer Choices	Responses
12 and under	<b>0.94</b> % 1
13-18	<b>2.83%</b> 3
19-25	1.89% 2
26-44	<b>72.64%</b> 77
45-64	<b>17.92%</b> 19
65+	1.89% 2
Prefer not to say	1.89% 2
Total	106

#### Q10 Are you:



Answer Choices	Responses	
Female	83.96%	89
Male	13.21%	14
Prefer not to say	2.83%	3
Total		106

Q11 Is there anything else you would like to tell us about any youth play spaces that you have been to or about the youth play spaces that are proposed for Currans Hill and Harrington Park?

Answered: 54 Skipped: 52