

### Camden Council Attachments

Ordinary Council Meeting 28 August 2018

Camden Council
Administration Centre
70 Central Avenue
Oran Park



### **ORDINARY COUNCIL**

### **ATTACHMENTS - ORDINARY COUNCIL**

ORDUI	western Syane	ey City Deal	
	Attachment 1:	Interim Implementation Plan	4
	Attachment 2:	Governance and Implementation Chart	23
	Attachment 3:	Relationship Framework	25
ORD02	Investment Mo	nies - July 2018	
	Attachment 1:	Investment Report - July 2018	45
ORD04	Tender T026/20 Improvements	118 - Argyle Street, Camden - Stage 4 Streetscape	
	Attachment 1:	Location Map - Argyle Street Stage 4 Streetscape Improvements	53



# WESTERN SYDNEY CITY DEAL Vision. Partnership. Delivery.

nent es	cal Fent TES), V NSW alian ents. for for ss.	4
Local Government Resources Required	Three Local Government staff (2 FTEs), funded by NSW and Australian governments. Other staff available for project workshops.	£
Financial Contribution	\$100m equally shared contribution from Australian and NSW government approved for business case. Agreement to three Local Government staff (2 FTEs) in the business case development process.	
Responsibilities	Led collectively by the Australian and NSW governments (Transport for NSW) and supported by local government, in collaboration with the Greater Sydney Commission, landholders, developers and community members.	
Next Steps	Local government resources to be embedded in the project team.  The Business Case work is underway and will be completed by end of 2019.	
Commitment	The Australian and NSW governments will deliver the first stage of a North South Rail Link from St Marys to Western Sydney Airport and the Badgerys Creek Aerotropolis.  As a first step, the NSW Government will protect suitable corridors for future rail connections in Western Sydney.  Both governments will contribute up to \$50 million each to a business case process, in consultation with local government. This will include investigation of integrated transport and delivery options for a full North South Rail Link from Schofields to Macarthur and a South West Rail Link to connect Leppington to the Western Sydney Airport via an interchange at the Badgerys Creek Aerotropolis.  The Australian and NSW governments will be equal partners in funding the first stage of the North South Rail Link and have a shared objective to connect rail to Western Sydney Airport in time for opening, informed by the business case.	
Ref	0 0 0 1 1 1 1 1 1 1 1 1 1 1 1 1 1 1 1 1	
Title	Deliver Rail for the Western City	
Theme	Rail for the Western City	
	СОИИЕСТІЛІТУ	

Local Government Resources Required	As part of commitment C1- Three Local Government staff (2 FTEs), funded by NSW and Australian governments. Other staff available for project workshops.  Local Government will be required to scope services and required infrastructure (local roads, bus stops etc.).
Financial Contribution	As part of commitment C1— \$100m equally shared contribution from Australian and NSW government approved for rail business case which will inform the bus requirement. Agreement to embed up to three (2 FTEs) Local Government staff in the rail business case development process.
Responsibilities	Lead agency is Transport for NSW, in cooperation with local government particularly Penrith City, Liverpool City and Campbelltown City councils supported by Australian government, in collaboration with the Greater Sydney Commission, landholders, developers and community members.
Next Steps	The Business Case for the Western Sydney Integrated Transport Program is due to be completed by end of 2019. This will help inform a decision on the implementation of the rapid bus routes.
Commitment	The NSW Government will establish rapid bus services from the metropolitan centres of Penrith, Liverpool and Campbelltown to the Western Sydney Airport (WSA) before it opens in 2026, and to the Badgerys Creek Aerotropolis.
Ref	C3
Title	Rapid bus service for the Western City
Theme	Rapid bus services for the Western City









# WESTERN SYDNEY CITY DEAL Vision. Partnership. Delivery.

	4-	- 5-B	
Local Government Resources Required	Commitment of local government staffing resources. Financial commitment previously noted.	Possible local government participation in implementation of recommendation s resulting from Program, linked to the Digital Action Plan.	
Financial Contribution	Consultant required to develop the Plan. Councils will seek matching contributions from partners from partners (approximately \$20,000 per council/partner estimated). Future commitments will be explored. Actions detailed in Digital Action Plan may need to be funded.	Financial contribution to be confirmed once project is further scoped.	
Responsibilities	Led by local government supported by Australian and NSW governments in collaboration with community members and industry partners.	Led by NSW government in cooperation with Australian government and supported by local government.	E
Next Steps	An initial workshop has been held to define digital commitments and develop parameters Digital Mapping of interdependencies across commitments Facilitated Workshop to drive and enable the development of the DAP	Draft NSW Smart Places Strategy to be released for consultation. Develop in conjunction with Western City Digital Action Plan (C3).	
Commitment	Local governments will lead the development of a Western City Digital Action Plan in colaboration with the Australian and NSW governments, and industry partners.	The NSW Government will deliver a Smart Western City Program to enable NSW agencies to embed interoperable smart and secure technology – such as transport and utility monitoring systems – into new infrastructure as it is rolled out.	
Ref	ប	2	
Title	Western City Digital Action Plan	Smart Western City Program	
Theme	Digital connectivity and smart technology		

Local Government Resources Required	Possible local government participation in implementation of recommendation s resulting from the Program, linked to the Digital Action Plan and delivery of the trial.	Local government to contribute to the data catalogue.
Financial Contribution	Financial contribution to be confirmed once project is further scoped.	Australian Government facilitated workshop held.
Responsibilities	Led by NSW government in cooperation with local government, supported by Australian government, in collaboration with telecommunications carriers and industry.	Led by Australian govemment in cooperation with NSW and local government, industry and other key stakeholders.
Next Steps	Draft NSW Smart Places Strategy to be released for consultation. Develop in conjunction with Western City Digital Action Plan (C3).	Australian government to provide information to other partners about the available data catalogues on data.gov.au and National Map and the utilisation of best practice open data principles.  Develop in conjunction with Western City Digital Action Plan (C3).
Commitment	The NSW and local governments will develop a 5G strategy for the Western Parkland City, which will include partnering with a telecommunications camier to deliver a trial of 5G technology.	NSW and local governments will explore, identify and make data publicly available in line with open-data principles. To facilitate this, the Australian Government will establish a Western Parkland City data catalogue on data.gov.au and NationalMap, and support local governments to fully utilise the platform. Better access to local data has the potential to drive innovation and improved service delivery across the Western Parkland City.
Ref	55	90
Title	5G strategy	Openly available data sets
Theme		











Theme	Title	Ref	Commitment	Next Steps	Responsibilities	Financial Contribution	Local Government Resources Required
A world-class Aerotropolis	Badgerys Creek Aerotropolis	7	The Australian, NSW and local governments will work together to establish a Badgerys Creek Aerotropolis as a world-class city precinct that supports jobs growth. The Australian Government will enable the development of 114 hectares of Commonwealth land at North Bringelly, to accelerate jobs growth and help build the new Western Parkland City. The NSW Government will establish an enabling infrastructure program on the Commonwealth land to kick-start servicing of the precinct	The LUIIP will has been released on public exhibition until October 2018. Legislation to establish the authority will be introduced to the NSW Parliament during the 2018 Spring session.	Led by NSW and Australian governments in collaboration with local government		
	An authority to masterplan the Aerotropolis	27	The Australian and NSW governments will establish an authority to become master planner and master developer of the Aerotropolis with an initial focus on the Commonwealth land.	Legislation will be considered by NSW Parliament during the 2018 Spring Session to establish the Authority by late 2018.	The Authority will be established under NSW legislation with provision for a joint Commonwealth/NSW governance arrangement. Design of the Authority has been led by NSW in collaboration with the Commonwealth and in consultation with councils.		









Western I3 The NSW Government with the	Ref Commitment  Canada Annual Marithe	ment  M.Government with the	Next Steps Partnership		Responsibilities	Financial Contribution	Local Government Resources Required
industry Sydney Sydney Sydney Australian Government, with the Partnership Partnership Australian Governments, will establish the Attraction Office Office Office Attraction Office Office Attraction Office Additional investment its initial Strategy and a program of well as supporting existing industrial Areas and employment centres. Complete by the end of October 2018. Industry round	Just New Government, with the Australian Government and local governments, will establish the Western Sydney Investment Attraction Office in Liverpool to attract domestic and international investment. Its initial focus will be on the Aerotropolis, as well as supporting existing industrial areas and employment centres.		rarthership arrangement research acti investor engagement strategy and program of bespoke ever complete by tend of Octobe 2018.	s, vities, a a la	Led by NSW government and supported by Australian Government in collaboration with local government.	Kesourcing for the WSIAO from the NSW Department of Industry.	Local government to consider in-kind staffing contributions (part time) to participate in the work of the WSIAO.
tables in agribusiness, aerospace and defence industry, and freight and logistics to be held in half.	tables in agribusines aerospace aerospace defence ind and freight logistics to lin August/Sep	tables in agribusines aerospace aerospace defence ind and freight logistics to lin August/Sep	tables in agribusines aerospace defence ind and freight logistics to lin August/Sep	s, and lustry, and be held tember			
High priority firms being targeted for investment opportunities in the Aerotropolis to facilitate early engagement and commitment.	High prior being targ targ investment investment proportunity the Aerott facilitate engagem commitment.	High prior being target investment investment proportunities the Aerot facilitate engagem commitment.	High prior being targinvestmen opportunithe Aerott facilitate engagem commitme.	rity firms yeted for the ties in ropolis to sarly ent and			









# **WESTERN SYDNEY CITY DEAL**

Theme	Title	Ref	Commitment	Next Steps	Responsibilities	Financial Contribution	Local Government Resources Required
	Investment Attraction Fund	4f.	The NSW Government will establish an Investment Attraction Fund to support the work of the Investment Attraction Office.	Launch the Investment Attraction Fund.	Led by NSW government and supported by Australian Government in collaboration with local government	\$5m Jobs for NSW Funds committed.	
	Establish jobs in the region	35	The Australian Government will establish the National Disability Insurance Scheme (NDIS) Quality and Safeguards Commission in Penrith, creating up to 150 new jobs in Western Sydney.	The National Disability Insurance Scheme (NDIS) Quality and Safeguards Commission officially opened in Penrith in Q2 of 2018.	Led by Australian govemment, in collaboration with NSW and local governments		
	High-value employment precincts	ව	The NSW Government will deliver a Land Use and Infrastructure Implementation Plan and an associated State Environmental Planning Policy to set the planning framework for the Aerotropolis and the broader Western Sydney Airport Growth Area. These policies will identify key employment precincts, and safeguard the operation of the Western Sydney Airport.	Stage 1 of the Western Sydney Airport Growth Area Land Use and Infrastructure Implementation Plan has been released on public exhibition until October 2018	Led by NSW government in cooperation with local government, supported by the Australian government in collaboration with landowners, industry groups, residents and WSA Co.	Initial costs absorbed by DPE	Local government (particularly Liverpool and Penrith LGAs for this commitment) to participate in planning partnership.



















# **WESTERN SYDNEY CITY DEAL**

Theme	Title	Ref	Commitment	Next Steps	Responsibilities	Financial Contribution	Local Government Resources Required
Support Indigenous businesses to thrive	Indigenous Business Hub	<u>ව</u>	The Australian Government will establish an Indigenous Business Hub in the Western City, to capitalise on the opportunity for Indigenous businesses and entrepreneurs. The hub will deliver coordinated business support services to support a thriving Indigenous business sector.	Continue working with NSW Aboriginal Land Council (NSWALC) to develop the Hub.	Led by Australian govemment in partnership with NSWALC supported by NSW and local govemments.	Funded through program funding administered by the Department of Prime Minister and Cabinet.	Possible local government participation in implementation of this commitment within the affected LGAs.
More job opportunities	Indigenous small business and skills package	010	The NSW Government will deliver an Indigenous small business and skills package across the Western Parkland City, including an expansion of the Opportunity Hub in Campbelltown to help connect Indigenous school leavers with jobs and a new Opportunity Hub in Liverpool and; an Indigenous Business Connect Program to support Indigenous people to start or grow a business; 50 additional Bert Evans scholarships and mentoring support for young people; and a dedicated Aboriginal Enterprise Development Officer Program.	Develop implementation plans for key activities including expansion of Campbelltown Opportunity Hub, opening of Liverpool Opportunity Hub and design and implementation of Business Connect Program.	Led by NSW, supported by Australian and local government in collaboration with Indigenous organisations.	\$8m NSW funding committed from NSW Department of Industry.	Possible local government participation in implementation of this commitment particularly within Campbelltown and Liverpool LGAs.











Theme	Title	Ref	Commitment	Next Steps	Responsibilities	Financial Contribution	Local Government Resources Required
	Indigenous, social and local participation targets - Employment and Procurement for Construction Projects	71a	The Australian and NSW Governments will work to adopt indigenous, social and local employment and procurement targets in construction projects, including a 2.4 per cent indigenous employment target and a 3 per cent Indigenous procurement target for construction projects in the district. Details on the timing for introduction of these targets will be included in the City Deal	WSA Co committed to local, social and Indigenous workforce targets for Western Sydney Airport in Q2 2018. Agree on targets and timing for introduction for the Western Parkland City.	Led jointly by Australian and the NSW governments in collaboration with local government, job active providers, nongovernmental organisations, and industry.		Local government participation to develop appropriate region targets.
	Indigenous, social and local participation targets - Apprenticesh ips, traineeships and Prevocational Qualifications	5 4	The NSW Government will support the introduction of these targets by increasing funding for apprenticeships and traineeships in Western Sydney, and for pre-vocational qualifications.	Funding made available for prevocational qualifications, apprenticeships and traineeships.	Led by NSW government in collaboration with in collaboration with Australian and local government and TAFE.	Funding for skills and apprenticeship s included within the Department of Industry budget.	









# **WESTERN SYDNEY CITY DEAL**

Government Resources Required		Local government involvement in the Education Partnership to be determined.	
Local Government Resources Required		Local goven involv the Er Partne be de	
Financial Contribution	To deliver the training at the WSA Skills Exchange, TAFE would involve a mixture of fee for service, and NSW Government subsidies, where eligible.	No financial impacts are expected from this scoping process.	No financial impacts are expected from this scoping process.
Responsibilities	Led by NSW government in cooperation with Australian government, in collaboration with local government and WSA Co	Led by NSW government in cooperation with local government, in collaboration with Australian government, Greater Sydney Commission and councils.	Led by NSW government, supported by Australian and local government, in collaboration with University sector.
Next Steps	Scope Skills Exchange model to be adopted with future milestones to be confirmed following scoping.	Scope partnership model to be adopted with future milestones to be confirmed following scoping	Requires further scoping.
Commitment	TAFE NSW will work with the Australian Government and WSA Co to establish a Skills Exchange near the Western Sydney Airport, to provide local training for the workers needed to construct the Airport and other major projects.	NSW will seek to establish a partnership agreement on education to identify and deliver more education facilities for the Western City to support urban growth over time, in a manner consistent with the School Assets Strategic Plan.	The NSW Government will call for proposals from leading global universities and industry to form part of an integrated Aerospace Institute in the Aerotropolis.
Ref	છ	83	S
Title	TAFE Skills Exchange near Western Sydney Airport	Education Partnership	STEM university
Theme	Education and skills		Building partnerships through an Aerospace Institute
	NOITAC	פאורדפ צי בסחי	









Theme	Title	Ref	Commitment	Next Steps	Responsibilities	Financial Contribution	Local Government Resources Required
	VET facility in the Aerotropolis	<b>8</b>	The NSW Government will establish a permanent VET facility in the Aerotropolis with a focus on construction, aviation and aeronautical-related engineering to support residents of the Western Parkland City to access jobs of the future.	Scoping of options for development of a facility.	Led by NSW govemment, supported by Australian and local govemment, in collaboration with tertiary education sector.	No financial impacts are expected from this scoping process.	
	New public high school focused on the aerospace and aviation industries	88	The NSW Government will build a new public high school in the Aerotropolis with vocational links to Western Sydney Airport and the aerospace and aviation industries, preparing students for future job opportunities.	To be considered in the context of the Education Partnership (S2)	Led by NSW govemment, supported by Australian and local govemment.	No financial impacts are expected from this scoping process.	
Amenity & liveability across the Western Parkland City	Western Parkland City Liveability Program	2	To establish a hallmark Western Parkland City Liveability Program. Projects funded will deliver improved community facilities and urban amenity, and enhance liveability to enable and complement new housing supply.	Release of the Program Guidelines. Applications will open in early September. Announcements on successful projects expected by the end of 2018.	Led by the Western Sydney City Deal Delivery Office on behalf of the NSW Government in cooperation with the Australian Government.	The Australian and NSW governments will each provide \$60 million, with \$30 million from councils.	Local government will be consulted in the development of the Program and participate in the application process.











# **WESTERN SYDNEY CITY DEAL**

Theme	Title	Φ	Ref	Commitment	Next Steps	Responsibilities	Financial Contribution	Local Government Resources Required
Protect & preserve environmental assets & parkland character		Centre of Innovation in Plant Sciences	7	The NSW Government will create a Western Sydney Centre of Innovation in Plant Sciences at the Australian Botanic Garden in Mount Annan.	Design, exhibition and construction.	The commitment is led by NSW government (NSW Office of Environment and Heritage through the Botanic Gardens and Centennial Parklands Authority) in collaboration with Australian and local government (particularly Camden and	The NSW government will contribute \$60 million.	
	Restor protect Creek	Restore and protect South Creek	ខ	The South Creek corridor from Narellan to Hawkesbury has been identified as an important environmental spine for the Western Parkland City. The NSW Government will develop a strategy for South Creek that will investigate its restoration and protection.	Completion of a Business Case by late 2018. Precinct planning for the Aerotropolis informed by the business case to occur throughout 2019.	Led by the NSW Government (INSW), in cooperation with Australian government, supported by local government.	The NSW Government committed \$7 million towards completion of the South Creek Corridor Strategy and supporting Strategic Business Case.	





















# **WESTERN SYDNEY CITY DEAL**

Local Government Resources Required	Local Government to incorporate housing targets within local strategic planning documents.		Local government to participate in planning particularly partnership, particularly Penrith and Liverpool LGAs, to develop commitment.
Financial Contribution		Commitment of \$7.5 million each from the Australian and NSW governments shared across six councils.	Commitment of \$1.25m each from the NSW and Australian governments
Responsibilities	Led by NSW government in cooperation with local government, supported by Australian government, in collaboration with landowners and residents.	Led by the NSW government in cooperation with local government, supported by Australian government.	Led by NSW government in cooperation with local government, supported by Australian government, in collaboration with landowners and residents.
Next Steps	Councils to incorporate District Plan targets within local strategic plans	Funding agreements to be executed. Councils to undertake studies and prepare and exhibit draft Local Strategic Planning Statements (LSPSs)	Future milestones to be determined in conjunction with other Planning Partnership priorities
Commitment	The NSW Government will set and publish 5- and 20-year housing targets for each local government area to deliver at least 184,500 homes over the next 20 years consistent with the targets in the Western City District Plan.	The Australian and NSW governments will accelerate adoption of new Local Environmental Plans, and associated local housing strategies, by providing \$2.5 million incentive payments to Camden, Campbelltown, Fairfield, Liverpool, Penrith and Wollondilly. New plans will be agreed within two years, and set a course to achieve local housing targets and better quality outcomes for local communities.	The Australian and NSW governments will undertake land use and infrastructure planning for a new Growth Area for the Greater Penrith to Eastem Creek corridor. This will ensure new housing can be planned, delivered and integrated with new infrastructure such as schools, health care and transport.
Ref	7	22	82
Title	Housing targets for the Western Parkland City	Fast-track local housing strategies	New Growth Area for the Greater Penrith to Eastern Creek corridor
Theme	\$30 million Western Parkland City housing package		
		РГАИИІИС & НОИЅІИС	









Theme	Title	Ref	Commitment	Next Steps	Responsibilities	Financial Contribution	Local Government Resources Required
	Uniform local government engineering design standards and telecommunications planning	P4a	The Australian Government will support council development of uniform, best practice local government engineering design standards to simplify the development assessment process, deliver better outcomes for local residents and reduce costs to homebuyers.	Schedule workshop with Planning Partnership councils, the NSW Government and Australian Government across wide range of technical disciplines including engineering, planning, urban design. The output of this workshop will be a scope to commence detailed project planning, resourcing, funding and implementation.	Led by local government supported by Australian and NSW governments in collaboration with the telecommunications sector.	\$1.25m committed from the Australian Government as part of its contribution to the \$30 million Westem Parkland City housing package.	Initial local government commitment to lead the scoping phase, with ongoing commitment to be determined













# **WESTERN SYDNEY CITY DEAL**

Theme	Title	Ref	Commitment	Next Steps	Responsibilities	Financial Contribution	Local Government Resources Required
	Pilot Growth Infrastructure Compacts	£	The NSW Government will establish pilot Growth Infrastructure Compacts for the Western Parkland City. The compacts will coordinate planning and delivery of new housing supply and ensure that the required infrastructure is delivered as it is needed.	Identify potential locations for the pilot of Growth Infrastructure Compacts with future milestones to be determined	Led by NSW government, supported by Australian and local government, in collaboration with landowners and residents.	\$10 million from \$10 million from NSW and \$5 million from Australian Government allocated to GICs (P5) and associated technical models (P7) (\$15 million total across both commitments).	Planning Partnership offers an option to manage this project.
A partnership approach to planning	Western Sydney Planning Partnership	94	The NSW Government will create a new planning partnership with the growth councils – Liverpool, Penrith, Campbelltown, Camden, Wollondilly – in conjunction with Blacktown to achieve more efficient and higher quality outcomes	Liverpool City Council, leading the local government commitment, will discuss office accommodation requirements with the GSC. Resources will be recruited.	Led by local government in cooperation with NSW government in collaboration with Australian government, landowners and residents.	Financial contribution of \$700,000 by DPE and in kind contribution by GSC in the form of office space and 1 full time equivalent resource.	Local government contribution to be determined.











Theme	Title	Ref	Commitment	Next Steps	Responsibilities	Financial Contribution	Local Government Resources Required
Innovative planning for future infrastructure needs	Transport and water infrastructure models	74	The NSW and Australian governments will develop transport and water infrastructure models to innovatively plan for future infrastructure needs. These models will accelerate development assessment processes and streamline infrastructure delivery, and support the Growth Infrastructure Compacts.	Future scoping to be undertaken with milestones to be determined	Led by NSW govemment, supported by Australian and local govemment, in collaboration with landowners and residents.	Commitment of \$10 million from NSW and \$5 million from Australian Government allocated to GICs (P5) and associated technical models (P7) (\$15 million total across both	Planning Partnership offers an option to manage this project.
Enduring tri- government governance	Long-term governance	=	The three levels of government will establish a long-term governance arrangement. This will oversee the delivery of the City Deal and the enduring growth and sustainability of the Western Parkland City. The Implementation Board will establish mechanisms to consult with stakeholders.	Ongoing meetings of Implementation Board and Leadership Group and various committees.	Led by NSW government in cooperation with Australian and local governments.	Governance groups to be supported through existing agency resources. In kind contribution of staff to Delivery Office.	Participation of Mayors and General Managers in Leadership Group and Implementation Board. Commitment of staff to Delivery Office.











# **WESTERN SYDNEY CITY DEAL**

		of ery ular ainst	ir ir no
Local Government Resources Required		All partners commitment of staff to Delivery Office to develop and maintain regular reporting against key metrics.	Possible local government participation in scoping and implementation of this commitment.
Financial Contribution			No financial impacts are expected from this consultation process
Responsibilities	Led by the NSW and Commonwealth Governments in partnership with local government.	Led by NSW government in cooperation with Australian and local governments.	Led by NSW government in cooperation with Australian and local governments.
Next Steps	Implementation plan and metrics to be developed.	Finalisation of performance indicators for inclusion in Implementation Plan-with a review to be undertaken after three years	Identify existing Indigenous consultation and collaboration forums across the Western City and co-design with Indigenous partners an Indigenous Collaboration Framework for the City Deal.
Commitment	The three levels of government will agree and publish an implementation plan for the City Deal in 2018. The implementation plan will clearly define how these commitments will be delivered, when they will be delivered and who will be responsible.	To monitor the impact of the commitments delivered through the Western Sydney City Deal, parties will agree and publish key performance metrics in the implementation plan. The City Deal will be evaluated three years after its signing.	The three levels of government commit to work with Indigenous organisations in the Western Parkland City, to realise economic, social and cultural outcomes for Aboriginal people in Western Sydney.
Ref	<sup>©</sup>	<u>ස</u>	4
Title	Western Sydney City Deal Implementati on Plan	Key performance metrics	Work with Indigenous organisations to maximise opportunities
Theme			Community partnership









Vision. Partnership. Delivery.

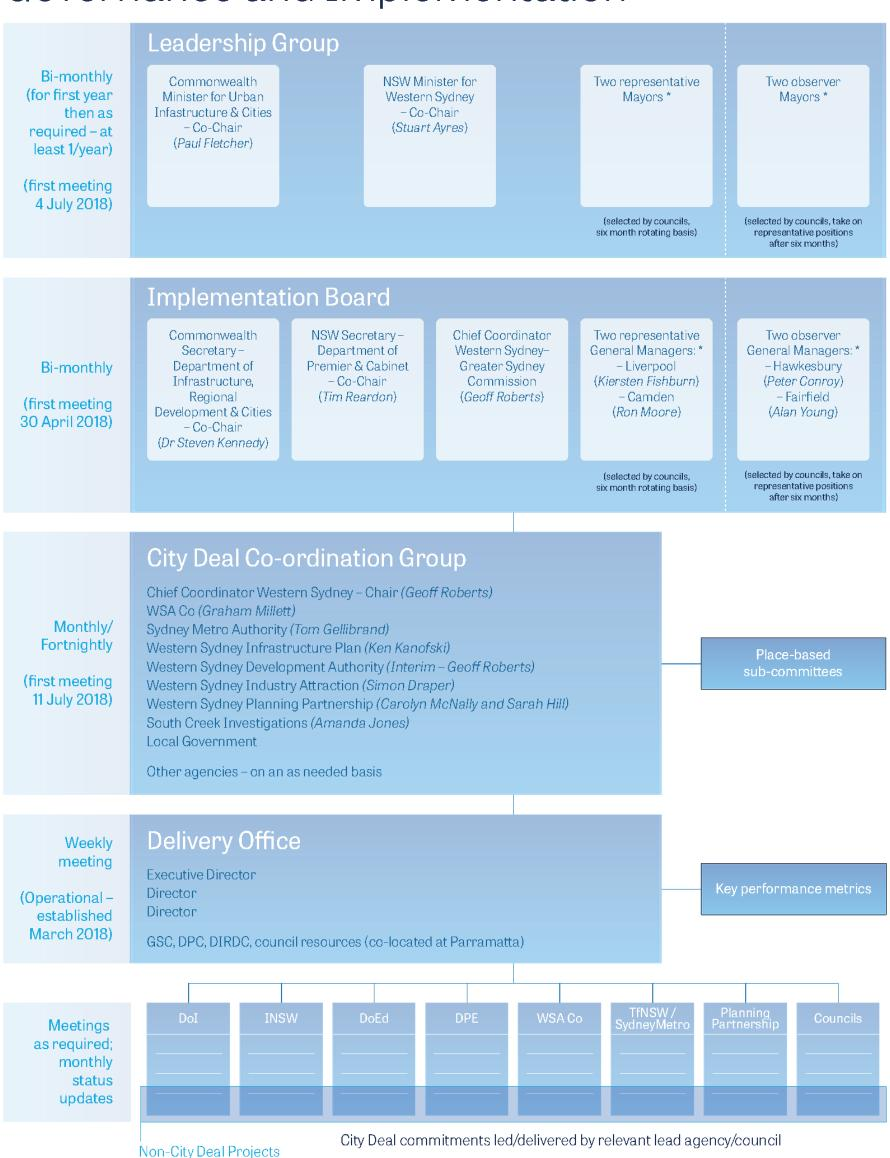








### Governance and Implementation



DRAFT - June 2018

\*All eight councils to be involved at all times







### RELATIONSHIP FRAMEWORK for Councils of the Western Parkland Region

August 2018

Relationshi	p Framework

### **CONTENTS**

01	FOR	EWORD	2					
02	BAC	KGROUND	3					
03	REL	ATIONSHIP VALUES	6					
04								
05								
06	6 REVIEW							
07	IMP	LEMENTATION	12					
	Α /	APPENDIX 01	15					
	В	APPENDIX 02	16					
Table	1	Values	6					
Figur	e 1	Current governance approach	8					
Figure 2 Table 2 Table 3		Future governance approach Implementation plan for delivery of the Relationship Framework Proposed pathway						
				Table 4		Western Sydney City Deal governance structure		

### O1 FOREWORD

The eight Councils of the Western Parkland Region are proud to present this Relationship Framework. It will guide the way we work together and with other levels of government to deliver long-term outcomes for the Western Parkland Region.

The Western Parkland Region encompasses Blue Mountains, Camden, Campbelltown, Fairfield, Hawkesbury, Liverpool, Penrith and Wollondilly councils. It is the western-most of three 30-minute Sydney cities designated by the NSW Government's Greater Sydney Region Plan.

In March 2018 our eight councils signed a 20-year Western Sydney City Deal (City Deal) agreement with the Australian and NSW Governments. This once-in-a-lifetime opportunity will help transform Sydney's outer west area into one of Australia's most connected and prosperous cities. It will support the new Western Sydney Airport and surrounding Aerotropolis and help create 200,000 new jobs for our region's workers.

This is a time of unparalleled growth for Western Sydney. By working in partnership with the Australian Government and NSW Government, our eight councils have been able to negotiate a City Deal that keeps the spotlight on our region and balances purposeful and sustainable growth with quality of life.

This partnership approach also acknowledges the important role our councils will play in developing 21st century, nationally-significant and vibrant cities. It will enable us to work and plan across different layers of government to secure the long-term growth, infrastructure and investment necessary for our communities to flourish and prosper—not just for today but for future generations as well.

The Relationship Framework for Councils of the Western Parkland Region (Relationship Framework) sets out how we will work together and with other levels of government through the Western Sydney City Deal and other important regional initiatives over the next 20 years.

As we start to deliver these commitments, our communities can be confident their long-term interests will continue to be at the heart of everything we do.

### Signed by Councils of the Western Parkland Region



Blue Mountains City Council



Campbelltown City Council



Hawkesbury City Council



Penrith City Council



Camden Council



City Council



Liverpool City Council



### 02 BACKGROUND

The Councils of the Western Parkland Region represent an area that is poised for great things. By working together on the City Deal and other regional projects, all three tiers of government will build resilience and deliver sustainable growth, investment and jobs for our communities.

### What is a city deal?

Australia has some of the fastest-growing cities in the world.

Combining local leadership with strategic long-term planning, investment and governance is critical if cities are to keep pace with change and remain competitive.

City deals are agreements that bring together all three levels of government in a partnership to leverage opportunities, fast-track growth and job creation, stimulate responsible urban renewal and drive economic reforms.

In Australia, city deals focus on the following priority areas:

- » infrastructure and investment
- » liveability and sustainability
- » housing
- » innovation and digital opportunities
- » jobs and skills
- » governance, city planning and regulation.

### What is the Western Sydney City Deal?

The Western Sydney City Deal is a partnership between the Australian Government, NSW Government and the Western Parkland Region councils of Blue Mountains, Camden, Campbelltown, Fairfield, Hawkesbury, Liverpool, Penrith and Wollondilly.

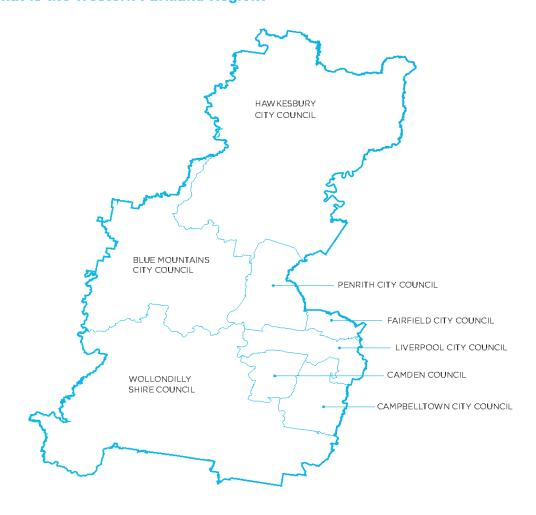
It is a multi-billion-dollar plan that sets the foundation for the Western Parkland Region to become a globallysignificant area in the next 20 years. The Western Sydney Airport and surrounding Aerotropolis will be catalysts for growth and the region will become one of the most connected places in Australia.

Together with the Australian and NSW Governments, our councils are signatories to a set of commitments that will help unlock education, business and employment opportunities for people living in the Western Parkland Region.

All eight councils co-developed these commitments and will continue to collaborate on the details of a City Deal Implementation Plan to be published later in 2018. Current City Deal commitments focus on delivering:

- » improved connectivity—innovative public transport, aviation and digital infrastructure will bring residents closer to jobs and education
- » jobs for the future—200,000 new jobs across a range of industries over the next 20 years
- » skills and education—access to the best education and skills training opportunities, including a new university, schools and VET facilities
- » liveability and environment funding—project funding to create healthy and active local communities within the eight council areas
- » innovative planning and housing—planning for and delivering housing in a way that is sustainable and balanced with maintaining local character
- » new governance arrangements—local governance arrangements will allow greater involvement in regional decision-making by communities living in the eight Western Parkland Region council areas, representatives of three tiers of government and local businesses.

### What is the Western Parkland Region?



The Western Parkland Region stretches from Blue Mountains and Wollondilly local government areas in the west, to Hawkesbury Camden, Penrith, Fairfield, Liverpool and Campbelltown in the east.

It is one of the NSW Government's three '30-minute cities', which aims for people to be able to easily access the jobs, transport, recreation and education facilities they need, regardless of where in Sydney they live.

The combined population of the eight council areas that make up the Western Parkland Region is expected to grow rapidly to around three million people by 2036. The City Deal sets out the common vision, strategy and agenda of how the three tiers of government will manage the growth of the Western Parkland Region for the next 20 years.

4 Relationship Framework for Councils of the Western Parkland Region

### Purpose of the Relationship Framework

The Relationship Framework sets out the commitment of our eight councils to work positively together and with other levels of government to leverage the City's strengths and respond in a cooperative, coordinated and thoughtful way to its unique needs. It outlines how our eight councils will:

- collaborate in the interests of the region and each other
- » work together with respect, understanding and goodwill to deliver City Deal commitments and other regional priorities
- » foster strong regional partnerships and cooperation.

The Relationship Framework is built on six foundational values, which are outlined in more detail in **Section 3** of this document.

### Signatories to the Relationship Framework

The eight councils of the Western Parkland Region are all signatories to the Relationship Framework.

The Relationship Framework recognises that, regardless of size or location, each council partner has equality of rights and status. Our partnership will help bring results that could not be achieved by each of us working alone. By working together, we can make better use of resources, advocate more effectively for our region and each other, and promote innovation and smarter outcomes for our communities.

We have already developed a strong partnership approach based on our work negotiating the City Deal. The Relationship Framework is designed to build on that strong foundation and complement the City Deal governance structure already established by the Australian and NSW Governments.

In time, we would ask the Australian Government and NSW Government to acknowledge and adopt key elements of the Relationship Framework. This will support all partners to work together with shared confidence and in the interests of our regional community to plan and deliver Western Parkland Region, City Deal and other important regional projects.

### O3 RELATIONSHIP VALUES

Our focus is to create a more sustainable future for the people who live and work in the eight Western Parkland Region council areas. These values underpin how we work together to improve outcomes for our communities.

### Relationship values

The Mayors, General Managers and Lead Officers of the eight Western Parkland Region councils developed these values. They support our shared vision for how we will interact with each other and make decisions impartially, respectfully and fairly.

Table 1 Values

Values	What this means	How we will demonstrate this
United	We are one partnership with many goals. We take individual and collective responsibility for achieving shared objectives	<ul> <li>Take collective responsibility and ownership for decisions made by the group</li> <li>Work to build consensus, not further individual interests</li> <li>Appreciate difference and welcome the</li> </ul>
Clever	We strive for excellence, embrace change and find clever ways to make sure our region will thrive and flourish in a sustainable and enduring way	<ul> <li>opinions of others</li> <li>Set high expectations for ourselves and others to help improve the quality of life and prospects of people in our region</li> <li>Provide a safe place to foster creativity and</li> </ul>
		<ul> <li>find better ways of doing things</li> <li>Encourage a learning culture where new ideas are welcomed and explored</li> </ul>
		» Make best use of each other's strengths and skills
Community minded	We hold conversations, build relationships and act in the best interests	» Place collective regional interests over those of individual councils and communities
	of our eight communities—they are at the heart of all we do	» Be transparent and engage with the community, non-government organisations and private sector to support better regional outcomes
		» Be champions and advocates for each other as well as our own communities

Values	What this means	Н	ow we will demonstrate this
Fair	We work together across all eight council areas to achieve shared successes that will benefit our communities equitably		Support effective collaboration, strong leadership and shared decision-making for the benefit of the region
		**	Encourage equity of opportunity while recognising the regional focus of the partnership
		>>	Communicate other options and offer realistic choices where differences arise
Respectful	We commit to a partnership that acknowledges and respects the opinions, needs and perspectives of each member council, regardless of size or status	>>	Treat each other with dignity and respect
		>>	Respect decisions and do not undermine negotiated outcomes
		>>	Act professionally with honesty, transparency, consistency and impartiality
Trusted	We are open, honest and straightforward with each other and our communities and lead by example	>>	Be diligent in attending meetings and supporting continuity of attendance
		>>	Share resources, knowledge and ideas to support informed participation and discussion
		>>	Decisions made by the group are understood, confirmed and accurately recorded

### 04 GOVERNANCE

Strong governance will support delivery of the Relationship Framework. It will ensure we are transparent, consistent and fair in the way we make decisions and work together with community, government and business.

### Western Parkland Region governance

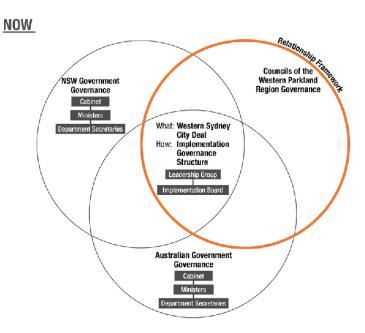
Our councils are currently developing governance processes to support the Relationship Framework and ensure smooth delivery of City Deal commitments and other regional priorities (see **Appendix 1**).

These processes will also enable us to coordinate input to the tripartite Western Sydney City Deal Leadership Group and Implementation Board (see **Appendix 2**).

The following diagrams show how governance arrangements will support the eight councils to:

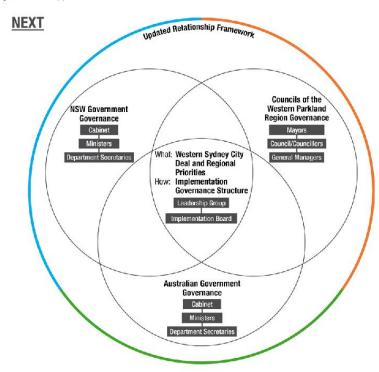
- » work together across all three tiers of government, now and in the future
- » provide input to the Western Sydney City Deal Leadership Group and Implementation Board.

Figure 1 Current governance approach



In future, we would like to see this Relationship Framework embraced by all levels of government as we work together to deliver regional priorities for the Western Parkland City:

Figure 2 Future governance approach



### 05 COMMUNICATION AND MEDIA

Effective communication will be at the heart of how we work together. Our councils will take a strategic approach to the way we communicate and engage about shared regional priorities and initiatives with our communities, government partners and other stakeholders.

### **Communication and engagement**

Effective communication and engagement will be critical for successful implementation of the Relationship Framework. It will also help communicate the collective role and priorities of the eight-council partnership and the projects they collaborate about.

Key stakeholders will include elected representatives, staff and community members of each of the eight councils as well as private industry, businesses and staff of relevant Australian Government and NSW Government agencies.

Developing a communication and engagement strategy, which outlines how we will communicate and engage with internal and external stakeholders in the longer term, will be a priority.

A Communication and Engagement Sub-Committee, chaired by the Greater Sydney Commission's Executive Director Communication and Engagement and reporting to the Implementation Board, will also be established.

### Media

Staff of the eight councils agree to collaborate on media releases and communication with media or other third parties about matters of mutual interest.

Media protocols will be developed to guide interactions with media organisations.

Priorities will include nominating a media spokesperson who can liaise with relevant staff of each of the eight councils (e.g. media and communications staff) to assess media enquiries and develop an agreed response that accurately portrays the agreed position of the eight councils.

### 06 REVIEW

This is the first Relationship Framework prepared by our eight councils. While its initial focus is on delivery of Western Parkland Region and City Deal commitments, it will also provide a foundation for how we will collaborate on other, long-term regional priorities.

The Relationship Framework will be reviewed in 12 months to ensure it is relevant and practical to deliver, unless the group of eight councils collectively agrees to update it sooner. This will allow time for council staff, and potentially other stakeholders, to review the Relationship Framework and provide feedback.

Afterwards, the Relationship Framework will be regularly reviewed by a process to be agreed by the eight councils.

### **O7** IMPLEMENTATION

This section outlines the short-term actions we will take to support delivery and implementation of the Relationship Framework. Timeframes refer to the relevant quarter of the 2018/19 financial year.

Table 2 Implementation plan for delivery of the Relationship Framework

Focus areas	Ac	tions	Commence by (2018/19 financial year quarter)
Institute short-term governance arrangements to support delivery of the Relationship Framework for Councils of the Western Parkland Region	1.	Adopt the Relationship Framework for Councils of the Western Parkland Region at Council meetings held by each of the eight councils	Q1
	2.	Develop an interim meeting schedule and governance/decision-making processes for the eight councils of the Western Parkland Region	Q1
	3.	Investigate appointing an executive officer to support the eight councils of the Western Parkland Region, including developing the processes required to support effective delivery of the Relationship Framework	Q2
	4.	Following familiarisation with Australian and NSW Governments, review and if necessary update the Relationship Framework	Q4
Investigate long-term governance arrangements to support delivery of the Relationship Framework for Councils of the Western Parkland Region	5.	Establish a working party to determine the longer- term governance arrangements to support the way the eight councils collaborate with each other and provide input to the City Deal Leadership Group and Implementation Board	Q1 onwards
	6.	Continue to investigate feasibility and potential mechanisms to establish a formal alliance or partnership for the eight councils of the Western Parkland Region, similar to a joint organisation	Q2
	7.	Continue to investigate feasibility of establishing project-based council working groups to lead delivery of individual regional and City Deal commitments	Q2
Build internal awareness and ownership of the Relationship Framework for Councils of the Western Parkland Region	8.	Include information about the Relationship Framework for Councils of the Western Parkland Region and the City Deal in orientation programs for newly-elected representatives	Q1 onwards
	9.	Include information about the Relationship Framework for Councils of the Western Parkland Region and the City Deal in induction programs for newly-appointed Council staff	Q1 onwards

Focus areas	Actions	Commence by (2018/19 financial year quarter)
	10. Include progress updates about delivery of the Relationship Framework for Councils of the Western Parkland Region and City Deal commitments as a standard agenda item for Council meetings	Q1 onwards
	Announce signing of the Relationship Framework for Councils of the Western Parkland Region to staff via internal communications channels, such as staff newsletters and intranet bulletins	Q1
	Develop an internal communication and engagement plan to promote and engage with staff across all eight councils about the role and objectives of the Relationship Framework for Councils of the Western Parkland Region	Q2
	13. Identify a named lead person—or 'champion'— who can promote awareness of the Relationship Framework for Councils of the Western Parkland Region within each of the eight councils	Q2
	14. Hold a briefing session about the Relationship Framework for Councils of the Western Parkland Region, and its regional relevance, with executive staff and elected representatives of the eight partner councils	Q2
Build external awareness of the Relationship Framework for Councils of the Western Parkland Region	15. Communicate effectively with partner councils and staff, the community and key stakeholders about the Relationship Framework for Councils of the Western Parkland Region	Q2 onwards
	16. Capture and promote collective Western Parkland Region achievements and promote through communications channels, such as mayoral columns and speeches, community newsletters and media releases	Q2 onwards
	<ol> <li>Promote the Relationship Framework for Councils of the Western Parkland Region with the NSW and Australian Governments</li> </ol>	Q1
	18. Develop an external communication and engagement plan with a purpose statement and key messages to promote the role and objectives of the Relationship Framework for Councils of the Western Parkland Region	Q2

Focus areas	Actions	Commence by (2018/19 financial year quarter)
	19. Establish interim media guidelines and processes and appoint an interim media spokesperson authorised to provide approved comment or information on behalf of the group of eight councils	Q1
	20. Develop simple communications material (e.g. fact sheet and Q&A document) about the Relationship Framework for Councils of the Western Parkland Region	Q1
	21. Ensure all collateral produced relating to the Relationship Framework for Councils of the Western Parkland Region lists or mentions all eight participating councils	Q1
	22. Provide easy to follow homepage links on each of the eight council's websites with information about the Relationship Framework for Councils of the Western Parkland Region and key projects being delivered through the partnership	Q1
	23. Develop branding for use by the eight councils to promote the Western Parkland Region for use by the eight Councils of the Western Parkland Region	Q2
	24. Hold a roundtable meeting and/or one-on-one interviews with potential education, business and industry partners to identify opportunities to collaborate and work together to deliver regional priorities	Q2
	25. Investigate feasibility of developing a joint website to promote initiatives of the Councils of the Western Parkland Region, alternatively investigate feasibility of developing a branded webpage that can be hosted on the websites of each of the eight councils	Q3
Delivery of the Relationship Framework for Councils of the Western Parkland Region	26. Capture and promote positive collaboration between the eight councils that highlights the values in the Relationship Framework for Councils of the Western Parkland Region	Q2 onwards
	<ol> <li>Review and report on progress of implementation plan and agree future review processes and timeframes</li> </ol>	Q4 onwards
	<ol> <li>Conduct a survey of Relationship Framework partners each year to assess its effectiveness and identify areas for improvement and future actions</li> </ol>	Q4 onwards

<sup>14</sup> Relationship Framework for Councils of the Western Parkland Region



### **APPENDIX 01**

### **Governance pathway**

The following table outlines a proposed pathway for developing governance processes to support the Relationship Framework. These actions are also included in the Implementation Plan in **Section 7** of this document.

Table 3 Proposed pathway

Descri	ption	Commence by (2018/19 financial year)
1.	Hold a meeting of councils of the Western Parkland Region to:	Q1
	» determine a schedule of meetings for the eight councils	
	» determine who is required to attend each meeting	
	» discuss interim meeting processes and procedures, including how the group will discuss and reach a position on matters for input to Western Sydney City Deal Leadership Group and Implementation Board meetings	
	» agree interim communication and media protocols, including nominating a temporary media liaison officer.	
2.	Consider allowing representatives of the eight councils to participate in meetings by telephone or other electronic means to encourage attendance and participation in decision-making	Q1
3.	Adopt an interim code of meeting practice, this could draw on the existing codes of meeting practice of one or more of the partner councils	Q1
4.	Promote the Relationship Framework for Councils of the Western Parkland Region with the NSW and Australian Governments via a series of one-on-one meetings with key decision makers	Q1
5.	Establish a working party to determine the longer-term governance arrangements to support the way the eight councils collaborate with each other and provide input to the Western Sydney City Deal Leadership Group and Implementation Board	Q1 onwards
6.	Continue to investigate feasibility and potential mechanisms to establish a formal alliance or partnership for the eight councils of the Western Parkland Region, similar to a joint organisation	Q2
7.	Continue to investigate feasibility of establishing project-based council working groups to lead delivery of individual regional and City Deal commitments	Q2
8.	Investigate appointing an executive officer to support the eight councils of the Western Parkland Region, including developing the governance processes required to support effective delivery of the Relationship Framework	Q2
9.	Review and report on progress of implementation plan and agree future review processes and timeframes	Q4
10.	Conduct a survey of Relationship Framework partners each year to assess its effectiveness and identify areas for improvement and future actions	Q4



### **APPENDIX 02**

### Western Sydney City Deal governance structure

The Australian Government and NSW Government have established a formal governance structure for implementation of the Western Sydney City Deal. It consists of a Leadership Group and Implementation Board, with representatives and observers drawn from all three tiers of government, including representatives and observers from the eight council partners.

Table 4 Western Sydney City Deal governance structure

### Western Sydney City Deal Leadership Group

### Meetings

Three times in first year, then quarterly

### Membership

for Urban Infrastructure and Cities

Commonwealth Minister NSW Minister for Western Sydney

Two mayoral representatives from the Councils of the Western Parkland Region (selected by councils on a 12-month rotating basis)

Two mayoral observers from Councils of the Western Parkland Region (to take on representative function after 12 months)

### Reporting

The Leadership Group approves an annual progress report and provides reports as required to Western Sydney City Deal partners

### Western Sydney City Deal Implementation Board

### Meetings

At least every two months until Western Sydney City Deal Implementation Plan is finalised

### Membership

of Infrastructure, Regional Development and Cities

Secretary of Department Secretary of Department of Premier and Cabinet


> Greater Sydney Commission representative

Two general manager representatives from the Councils of the Western Parkland Region (selected by councils on a 12-month rotating basis)

Two general manager observers from Councils of the Western Parkland Region (to take on representative function after 12 months)

### Reporting

The Implementation Board reports to the Western Sydney City Deal Leadership Group





Page 1 of 8.



Investment Summary Report July 2018

**Camden Council** Executive Summary - July 2018

Investment Holdings	ldings		Sources of Funds	
	Amount (\$)	Current Yield (%)	Amo	Amount (\$)
Cash	5,000,000.00	1.60	Section 7.11 Developer Contributions	66,500,000
Term Deposit	119,700,000.00	3.06	Restricted Grant Income	1,400,000
	124,700,000.00		Externally Restricted Reserves	13,300,000
			Internally Restricted Reserves 26,	26,000,000
Detailed Maturity Profile	y Profile		General Fund 17,	17,500,000
			Total Funds Invested 124.7	124,700,000
	Amount (\$)		ffolio has increased by \$6.0m since the June reportir	The I
00. Cash + Managed Funds	5,000,000	4%	increase primarily relates to the first rates instalment for the 2018/19 financial year and Section 7.11 cash receipts received in the July period. The source of funds invested are	nd Fe
01. Less Than 30 Days	12,500,000	10%	indicative only, due to Council's annual financial reports still being finalised for 30 June 2018.	ā
02. Between 30 Days and 60 Days	11,000,000	%6		
03. Between 60 Days and 90 Days	14,000,000	11%	Investment Portfolio Balance	
04. Between 90 Days and 180 Days	37,500,000	30%	150M	
05. Between 180 Days and 365 Days	15,200,000	12%	HCZT.	
06. Between 365 Days and 3 Years	16,000,000	13%	100M	
07. Between 3 Years and 5 Years	13,500,000	11%	75M	
	124,700,000		SOM	
Percentages in this report may not add up to $100\%$ due to rounding	e to rounding		25M	
			Jul Aug Sep Oct Nov Dec Jan Feb Mar Apr	May Jun
			Month of Financial Year	
			2017-18	
			Page	Page 2 of 8.

WBC 11.63%

SUN 3.21% RUR 8.82%

Other 7.38%

NAB 15.24%

Page 3 of 8.

### **Camden Council**

Individual Institutional Exposures Report - July 2018

Indiv	Individual Institutional Exposures	tional Expos	sarres			Individual Institutional Exposure Charts
						SOM
Parent Group	Exposure (\$M)	Credit Rating	Policy Limit	Actual	Capacity	M04
AMP Bank	6.00M	A-1, A	40.00%	4.81%	43.88M	
Bank of Queensland	20.50M	A-2, BBB+	35.00%	16.44%	23.14M	30M
Bendigo and Adelaide Bank	1.50M	A-2, BBB+	15.00%	1.20%	17.20M	
Commonwealth Bank of Australia	30.00M	A-1+, AA-	40.00%	24.06%	19.88M	20M
ING Group (Foreign Sub)	3.50M	A-1*, A-*	5.00%	2.81%	2.73M	
Macquarie Group	1.00M	A-1, A	35.00%	%08.	42.65M	10M
Members Equity Bank	10.50M	A-2, BBB	35.00%	8.42%	33.15M	WO
National Australia Bank	19.00M	A-1+, AA-	40.00%	15.24%	30.88™	AMP BEN BOQ CBA ING MAC MEB NAB Rabo RUR SUN WBC
Rabobank Aus (Foreign Sub)	3.20M	A-1*, A+*	5.00%	2.57%	3.04M	Investment Policy Limit
Rural Bank	11.00M	A-2, BBB+	35.00%	8.82%	32.65M	
Suncorp Bank	4.00M	A-1, A+	40.00%	3.21%	45.88M	
Westpac Group	14.50M	A-1+, AA-	40.00%	11.63%	35.38M	
	124.70M					CBA-BWA 24.06% Bo Q 16.44%
M. Source it is a control and the fraction is constructed in Countries or header which are according to	ontenanta in fo	eiteinte en	in the state of th	Cut out	in the second the	MEB 8.42%

\*Council's investment policy limits investments in foreign subsidiary banks which are monitored by APRA to a maximum 5% of the total portfolio in any single entity

Council's portfolio is within its individual institutional investment policy limits.

Council's portfolio complies with the NSW Ministerial Investment Order.

Council's portfolio is within its term to maturity investment policy limits.

Attachment 1

### Camden Council

Performance Summary - July 2018

Interest Summary

Interest Summary as of July 2018

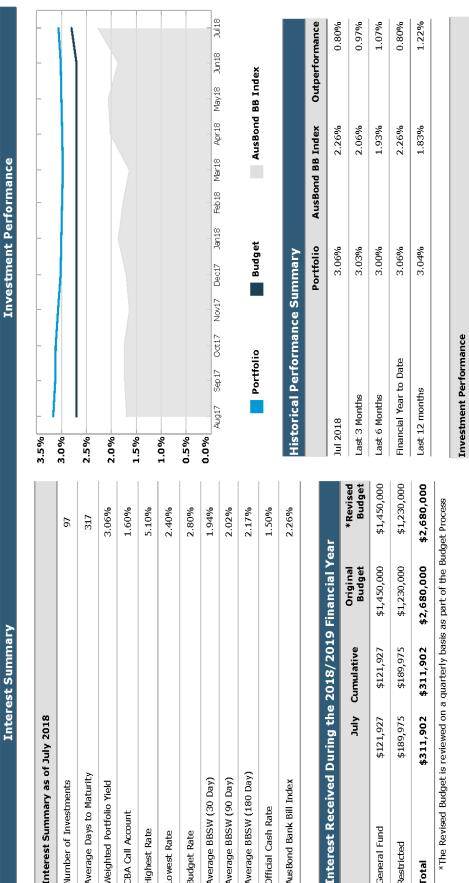
Average Days to Maturity

Number of Investments

Weighted Portfolio Yield

CBA Call Account

Highest Rate Lowest Rate Budget Rate



\*The Revised Budget is reviewed on a quarterly basis as part of the Budget Process

\$2,680,000

\$311,902 \$189,975

\$189,975 \$311,902

\$121,927

General Fund

Restricted Total

Original Budget

Cumulative

July

\$1,450,000 \$1,230,000 Council's portfolio returned 3.06%pa on a weighted average yield basis during July. This compares favourably with the Ausbond Bank Bill Index's return of 2.26%pa for the month.

Page 4 of 8.

Average BBSW (180 Day)

Official Cash Rate

AusBond Bank Bill Index

Average BBSW (30 Day) Average BBSW (90 Day)

Page 5 of 8.

# Attachment 1

### Camden Council

Investment Holdings Report - July 2018

Cash Accounts	ounts									
	Amount (\$)	Current Yield	Institution	Credit Rating		Amount (\$)	Deal No.			Reference
	5,000,000.00	1.60%	Commonwealth Bank of Australia	A-1+		5,000,000.00	535548			
	5,000,000.00					5,000,000.00				
Term Deposits	osits									
Maturity Date	Amount (\$)	Rate	Institution	Credit Rating	Purchase Date	Amount plus Accrued Int (\$)	Deal No.	Accrued Interest (\$)	Coupon Frequency	Reference
1-Aug-18	1,000,000.00	4.15%	Bank of Queensland	A-2	5-Aug-14	1,040,704.11	535480	40,704.11	Annually	2738
7-Aug-18	1,000,000.00	2.50%	Rural Bank	A-2	7-Feb-18	1,011,986.30	536207	11,986.30	At Maturity	3064
8-Aug-18	1,000,000.00	2.60%	ME Bank	A-2	13-Feb-18	1,012,038.36	536234	12,038.36	At Maturity	3066
8-Aug-18	1,500,000.00	2.50%	Bankwest	A-1+	14-Feb-18	1,517,260.27	536235	17,260.27	At Maturity	3067
13-Aug-18	1,500,000.00	2.50%	Bankwest	A-1+	19-Feb-18	1,516,746.58	536244	16,746.58	At Maturity	3069
15-Aug-18	1,000,000.00	2.55%	Bankwest	A-1+	27-Feb-18	1,010,828.77	536312	10,828.77	At Maturity	3072
20-Aug-18	1,500,000.00	2.50%	Bankwest	A-1+	1-Mar-18	1,515,719.18	536333	15,719.18	At Maturity	3074
20-Aug-18	1,500,000.00	2.57%	National Australia Bank	A-1+	12-Mar-18	1,514,997.53	536425	14,997.53	At Maturity	3077
27-Aug-18	1,500,000.00	2.62%	Bank of Queensland	A-2	19-Mar-18	1,514,535.62	536445	14,535.62	At Maturity	3078
29-Aug-18	1,000,000.00	2.59%	National Australia Bank	A-1+	28-Mar-18	1,008,940.82	536468	8,940.82	At Maturity	3080
3-Sep-18	1,500,000.00	2.56%	National Australia Bank	A-1+	3-Apr-18	1,512,624.66	536482	12,624.66	At Maturity	3081
5-Sep-18	1,000,000.00	2.40%	AMP Bank	A-1	9-Apr-18	1,007,495.89	536524	7,495.89	At Maturity	3082
10-Sep-18	1,000,000.00	2.65%	National Australia Bank	A-1+	10-Apr-18	1,008,204.11	536525	8,204.11	At Maturity	3083
12-Sep-18	1,500,000.00	2.70%	Bankwest	A-1+	11-Apr-18	1,512,427.40	536531	12,427.40	At Maturity	3084
17-Sep-18	1,500,000.00	2.70%	Bankwest	A-1+	12-Apr-18	1,512,316.44	536534	12,316.44	At Maturity	3085
19-Sep-18	1,500,000.00	2.60%	National Australia Bank	A-1+	22-Mar-18	1,514,104.11	536460	14,104.11	At Maturity	3079
24-Sep-18	1,000,000.00	2.70%	Bankwest	A-1+	16-Apr-18	1,007,915.07	536536	7,915.07	At Maturity	3086
24-Sep-18	500,000.00	2.70%	Bankwest	A-1+	27-Apr-18	503,550.68	536551	3,550.68	At Maturity	3088
26-Sep-18	1,000,000.00	2.70%	Bankwest	A-1+	23-Apr-18	1,007,397.26	536544	7,397.26	At Maturity	3087
26-Sep-18	500,000.00	2.70%	Bankwest	A-1+	27-Apr-18	503,550.68	536552	3,550.68	At Maturity	3089



### **Camden Council** Investment Holdings Report - July 2018

Term Deposits	osits									
Maturity Date	Amount (\$)	Rate	Institution	Credit Rating	Purchase Date	Amount plus Accrued Int (\$)	Deal No.	Accrued Interest (\$)	Coupon Frequency	Reference
2-0ct-18	1,500,000.00	2.75%	Suncorp Bank	A-1	30-Apr-18	1,510,510.27	536557	10,510.27	At Maturity	3090
3-0ct-18	1,500,000.00	2.66%	National Australia Bank	A-1+	2-May-18	1,509,947.67	536569	9,947.67	At Maturity	3091
8-0ct-18	1,000,000.00	2.70%	Bankwest	A-1+	2-May-18	1,006,731.51	536570	6,731.51	At Maturity	3092
8-0ct-18	500,000.00	2.70%	Commonwealth Bank of Australia	A-1+	8-May-18	503,143.84	536626	3,143.84	At Maturity	3093
10-0ct-18	1,000,000.00	2.67%	Bank of Queensland	A-2	9-May-18	1,006,144.66	536627	6,144.66	At Maturity	3094
15-0ct-18	500,000.00	2.67%	Bank of Queensland	A-2	14-May-18	502,889.45	536632	2,889.45	At Maturity	3096
15-0ct-18	1,000,000.00	2.67%	Bank of Queensland	A-2	16-May-18	1,005,632.60	536639	5,632.60	At Maturity	3097
17-0ct-18	1,500,000.00	2.67%	Bank of Queensland	A-2	21-May-18	1,507,900.27	536649	7,900.27	At Maturity	3098
22-0ct-18	1,000,000.00	2.64%	National Australia Bank	A-1+	23-May-18	1,005,063.01	536656	5,063.01	At Maturity	3099
22-0ct-18	500,000.00	2.65%	National Australia Bank	A-1+	4-Jun-18	502,105.48	536696	2,105.48	At Maturity	3105
24-0ct-18	1,500,000.00	2.54%	Commonwealth Bank of Australia	A-1+	26-Feb-18	1,516,283.84	536310	16,283.84	At Maturity	3071
24-0ct-18	1,000,000.00	2.65%	AMP Bank	A-1	25-May-18	1,004,936.99	536663	4,936.99	At Maturity	3100
29-0ct-18	1,500,000.00	2.72%	Rural Bank	A-2	28-May-18	1,507,265.75	536664	7,265.75	At Maturity	3101
1-Nov-18	2,500,000.00	5.00%	Bank of Queensland	A-2	4-Nov-13	2,591,780.82	535476	91,780.82	Annually	2653
5-Nov-18	1,500,000.00	2.76%	Rural Bank	A-2	30-May-18	1,507,145.75	536670	7,145.75	At Maturity	3102
7-Nov-18	1,000,000.00	2.80%	Rural Bank	A-2	10-May-18	1,006,367.12	536628	6,367.12	At Maturity	3094
12-Nov-18	1,000,000.00	2.73%	Bank of Queensland	A-2	1-Jun-18	1,004,562.47	536689	4,562.47	At Maturity	3104
12-Nov-18	200,000.00	2.75%	Rural Bank	A-2	5-Jun-18	502,147.26	536705	2,147.26	At Maturity	3106
14-Nov-18	1,000,000.00	2.60%	Bank of Queensland	A-2	16-Feb-18	1,011,824.66	536241	11,824.66	At Maturity	3068
19-Nov-18	500,000.00	2.75%	Rural Bank	A-2	5-Jun-18	502,147.26	536706	2,147.26	At Maturity	3107
21-Nov-18	1,000,000.00	2.60%	Bank of Queensland	A-2	22-Feb-18	1,011,397.26	536261	11,397.26	At Maturity	3070
22-Nov-18	1,000,000.00	5.10%	Bank of Queensland	A-2	25-Nov-13	1,034,512.33	535477	34,512.33	Annually	2661
26-Nov-18	1,500,000.00	2.75%	National Australia Bank	A-1+	12-Jun-18	1,505,650.68	536740	5,650.68	At Maturity	3108
28-Nov-18	1,500,000.00	2.80%	Suncorp Bank	A-1	13-Jun-18	1,505,638.36	536743	5,638.36	At Maturity	3109
3-Dec-18	1,000,000.00	2.80%	Suncorp Bank	A-1	18-Jun-18	1,003,375.34	536754	3,375.34	At Maturity	3110
5-Dec-18	1,000,000.00	2.80%	National Australia Bank	A-1+	25-Jun-18	1,002,838.36	536785	2,838.36	At Maturity	3113

### ō

Attachment 1

### Camden Council

Investment Holdings Report - July 2018

<b>Term Deposits</b>	osits									
Maturity Date	Amount (\$)	Rate	Institution	Credit Rating	Purchase Date	Amount plus Accrued Int (\$)	Deal No.	Accrued Interest (\$)	Coupon Frequency	Reference
10-Dec-18	2,000,000.00	2.80%	National Australia Bank	A-1+	27-Jun-18	2,005,369.86	536801	5,369.86	At Maturity	3114
12-Dec-18	1,500,000.00	2.60%	Bank of Queensland	A-2	13-Dec-17	1,524,682.19	536086	24,682.19	At Maturity	3047
12-Dec-18	1,000,000.00	2.80%	National Australia Bank	A-1+	2-Jul-18	1,002,301.37	536807	2,301.37	At Maturity	3115
12-Dec-18	1,000,000.00	2.80%	Bankwest	A-1+	2-Jul-18	1,002,301.37	536808	2,301.37	At Maturity	3116
17-Dec-18	3,000,000.00	2.80%	Bankwest	A-1+	2-Jul-18	3,006,904.11	536810	6,904.11	At Maturity	3117
17-Dec-18	1,000,000.00	2.79%	National Australia Bank	A-1+	4-Jul-18	1,002,140.27	536825	2,140.27	At Maturity	3118
20-Dec-18	1,000,000.00	2.60%	Commonwealth Bank of Australia	A-1+	28-Feb-18	1,010,969.86	536317	10,969.86	At Maturity	3073
2-Jan-19	2,000,000.00	2.62%	Commonwealth Bank of Australia	A-1+	3-Jan-18	2,030,147.95	536117	30,147.95	At Maturity	3053
2-Jan-19	1,000,000.00	2.60%	Commonwealth Bank of Australia	A-1+	7-Mar-18	1,010,471.23	536366	10,471.23	At Maturity	3076
9-Jan-19	1,500,000.00	2.65%	Rural Bank	A-2	9-Jan-18	1,522,216.44	536128	22,216.44	At Maturity	3055
10-Jan-19	1,500,000.00	2.80%	National Australia Bank	A-1+	9-Jul-18	1,502,646.58	536832	2,646.58	At Maturity	3119
14-Jan-19	1,500,000.00	2.80%	Bankwest	A-1+	11-Jul-18	1,502,416.44	536839	2,416.44	At Maturity	3120
16-Jan-19	1,500,000.00	2.85%	ME Bank	A-2	13-Jul-18	1,502,225.34	536844	2,225.34	At Maturity	3121
21-Jan-19	2,000,000.00	2.85%	AMP Bank	A-1	21-Jun-18	2,006,402.74	536764	6,402.74	At Maturity	3111
23-Jan-19	1,000,000.00	2.85%	AMP Bank	A-1	25-Jun-18	1,002,889.04	536784	2,889.04	At Maturity	3112
29-Jan-19	1,500,000.00	2.85%	ME Bank	A-2	16-Jul-18	1,501,873.97	536850	1,873.97	At Maturity	3122
30-Jan-19	1,000,000.00	2.60%	Commonwealth Bank of Australia	A-1+	5-Mar-18	1,010,613.70	536346	10,613.70	At Maturity	3075
4-Feb-19	1,500,000.00	2.85%	ME Bank	A-2	23-Jul-18	1,501,054.11	536863	1,054.11	At Maturity	3123
6-Feb-19	2,000,000.00	2.85%	ME Bank	A-2	24-Jul-18	2,001,249.32	536865	1,249.32	At Maturity	3124
11-Feb-19	1,500,000.00	2.85%	ME Bank	A-2	26-Jul-18	1,500,702.74	536876	702.74	At Maturity	3125
13-Feb-19	1,500,000.00	2.85%	ME Bank	A-2	27-Jul-18	1,500,585.62	536878	585.62	At Maturity	3126
26-Feb-19	1,000,000.00	2.80%	AMP Bank	A-1	30-Jul-18	1,000,153.42	536884	153.42	At Maturity	3127
28-Feb-19	1,000,000.00	5.00%	RaboDirect	A-1*	28-Feb-14	1,021,095.89	535516	21,095.89	Annually	2702
6-Mar-19	1,200,000.00	5.00%	RaboDirect	A-1*	3-Mar-14	1,224,493.15	535517	24,493.15	Annually	2703
15-May-19	1,500,000.00	4.55%	Westpac Group	A-1+	15-May-14	1,514,584.93	535497	14,584.93	Annually	2717
22-May-19	1,500,000.00	4.55%	Westpac Group	A-1+	21-May-14	1,513,463.01	535536	13,463.01	Annually	2718
										0 J- E



# Camden Council Investment Holdings Report - July

Investment Holdings Report - July 2018

Term Denosits	osits									
Maturity Date	Amount (\$)	Rate	Institution	Credit Rating	Purchase Date	Amount plus Accrued Int (\$)	Deal No.	Accrued Interest (\$)	Coupon	Reference
25-Nov-19	1,000,000.00	2.90%	ING Bank (Australia)	*-	23-Nov-17	1,019,942.47	535985	19,942.47	Annually	3032
27-Nov-19	1,000,000.00	4.10%	RaboDirect	*+ <b>∀</b>	27-Nov-14	1,027,745.21	535518	27,745.21	Annually	2760
27-Nov-19	2,000,000.00	2.88%	Rural Bank	BBB+	23-Nov-17	2,039,609.86	535987	39,609.86	Annually	3033
2-Dec-19	1,500,000.00	2.90%	ING Bank (Australia)	¥-¥	27-Nov-17	1,529,436.99	535996	29,436.99	Annually	3035
2-Dec-19	1,500,000.00	2.83%	Rural Bank	BBB+	1-Dec-17	1,528,261.23	536020	28,261.23	Annually	3037
4-Dec-19	1,500,000.00	4.25%	Bendigo and Adelaide Bank	BBB+	28-Nov-14	1,542,965.75	535488	42,965.75	Annually	2762
11-Dec-19	1,500,000.00	4.00%	National Australia Bank	Ą	16-Dec-14	1,537,150.68	535504	37,150.68	Annually	2766
19-Dec-19	1,000,000.00	3.85%	Macquarie Bank	∢	19-Dec-14	1,139,338.36	535503	139,338.36	At Maturity	2767
2-Feb-20	1,000,000.00	3.90%	Westpac Group	¥	2-Feb-15	1,019,232.88	535537	19,232.88	Annually	2772
10-Feb-20	1,000,000.00	2.90%	ING Bank (Australia)	¥-¥	8-Feb-18	1,013,824.66	536215	13,824.66	Annually	3065
15-Mar-21	1,000,000.00	3.60%	Bank of Queensland	BBB+	15-Mar-17	1,013,709.59	535484	13,709.59	Annually	2958
7-Apr-21	1,000,000.00	3.50%	Bank of Queensland	BBB+	3-Apr-17	1,011,506.85	535486	11,506.85	Annually	2963
17-May-21	1,000,000.00	3.10%	Westpac Group	-W	16-May-17	1,006,539.73	535544	6,539.73	Quarterly	2975
1-Feb-22	1,000,000.00	3.60%	Westpac Group	-W	1-Feb-17	1,009,073.97	535538	9,073.97	Quarterly	2936
2-Feb-22	1,500,000.00	3.57%	Westpac Group	¥	2-Feb-17	1,513,350.82	535539	13,350.82	Quarterly	2937
10-Feb-22	1,000,000.00	3.56%	Westpac Group	¥	10-Feb-17	1,008,095.34	535540	8,095.34	Quarterly	2938
15-Feb-22	1,500,000.00	3.75%	Bank of Queensland	BBB+	15-Feb-17	1,525,736.30	535547	25,736.30	Annually	2939
22-Feb-22	2,000,000.00	3.64%	Westpac Group	¥	22-Feb-17	2,014,161.10	535541	14,161.10	Quarterly	2940
28-Feb-22	1,000,000.00	3.75%	Bank of Queensland	BBB+	27-Feb-17	1,015,924.66	535483	15,924.66	Annually	2946
28-Feb-22	1,000,000.00	3.55%	Westpac Group	-₩	28-Feb-17	1,006,321.92	535542	6,321.92	Quarterly	2950
1-Mar-22	1,000,000.00	3.58%	Westpac Group	-W	1-Mar-17	1,005,983.01	535543	5,983.01	Quarterly	2952
3-Mar-22	1,000,000.00	3.60%	Westpac Group	-W	3-Mar-17	1,005,720.55	535545	5,720.55	Quarterly	2954
9-Mar-22	1,000,000.00	3.61%	Westpac Group	-W	9-Mar-17	1,004,945.21	535546	4,945.21	Quarterly	2956
23-Mar-22	500,000.00	3.80%	Bank of Queensland	BBB+	23-Mar-17	506,819.18	535485	6,819.18	Annually	2960
4-May-22	1,000,000.00	3.60%	Bank of Queensland	BBB+	8-May-17	1,008,383.56	535487	8,383.56	Annually	2971
1:	119,700,000.00					121,009,021.38		1,309,021.38		



Stage 4 Argyle Street Streetscape Improvements